0

-2

2

2008-2009

-2

-3

2009-2010

New Clubs

0 -1

-2 -3 1

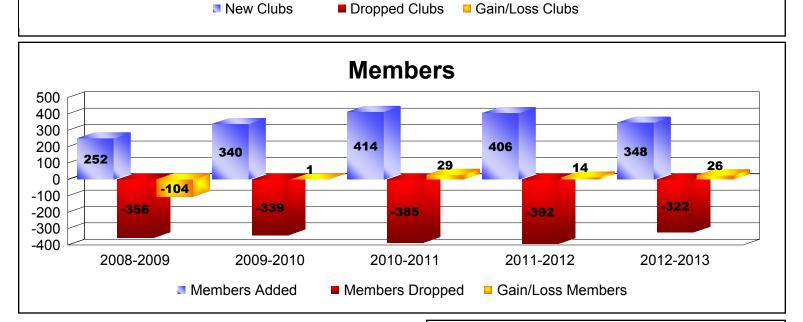
0

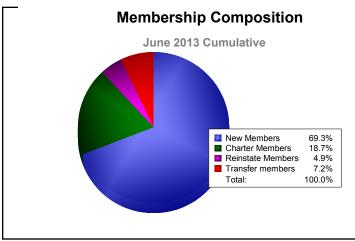
2012-2013

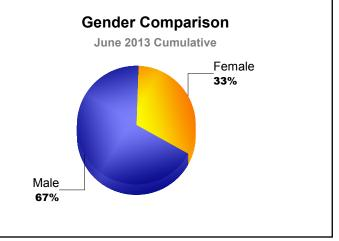
Year	New Clubs	Dropped Clubs	Gain/ Loss Clubs	New Members	Charter Members	Reinstate Members	Transfer Members	Total Member Added	Total Members Dropped	Gain/ Loss Members
2008-2009	0	-2	-2	226	0	11	15	252	-356	-104
2009-2010	1	-3	-2	229	60	23	28	340	-339	1
2010-2011	4	-3	1	250	112	25	27	414	-385	29
2011-2012	3	-1	2	244	107	10	45	406	-392	14
2012-2013	1	0	1	241	65	17	25	348	-322	26
Average	2	-2	0	238	69	17	28	352	-359	-7
Clubs										
4										
3										
2					4		3			
	•	1						2		

-3

2010-2011







1

2011-2012

Gain/Loss Clubs